

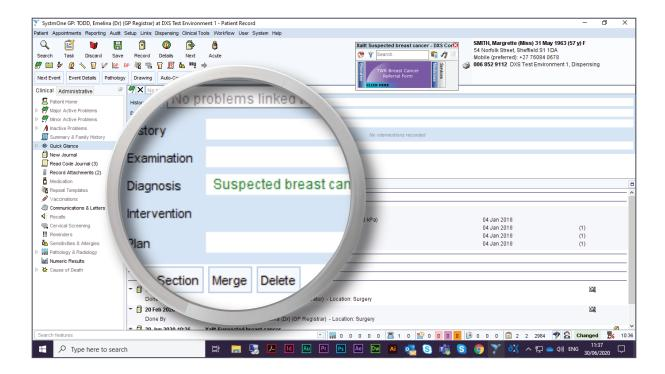
User GuideShowing Diagnosis View SystmOne

Introduction

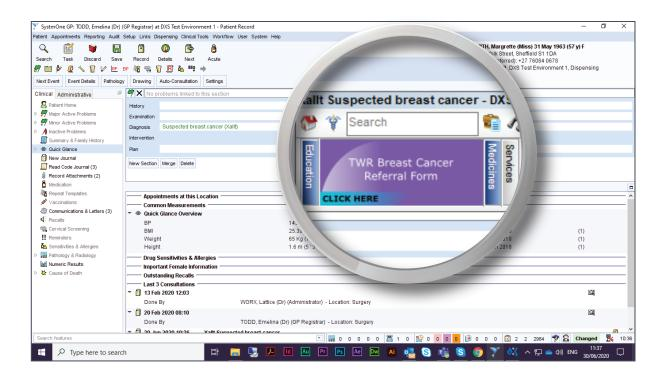
This guide will show you how DXS Point-of-Care reacts when you enter a diagnosis or the associated read code into your clinical system during a patient consultation.

Instructions

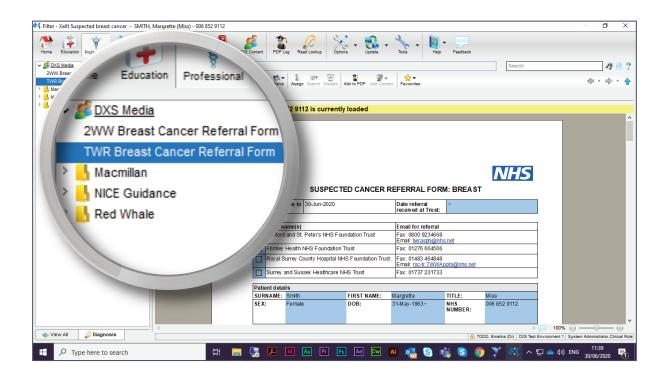
1. When entering a diagnosis or the associated Read code into your clinical system, the DXS Point-of-Care toolbar will expand and present links to relevant information in DXS Point-of-Care.



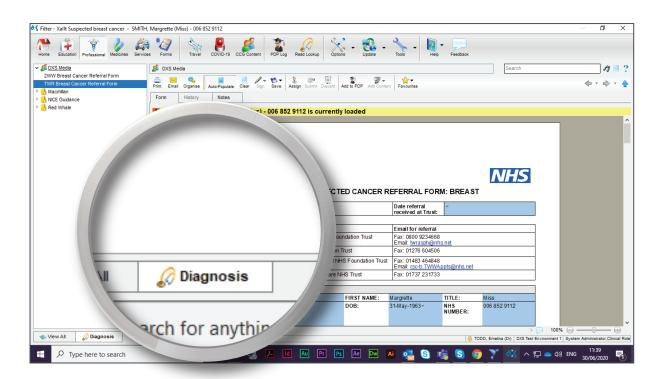
2. In some cases, a banner might appear to highlight that important information is available.



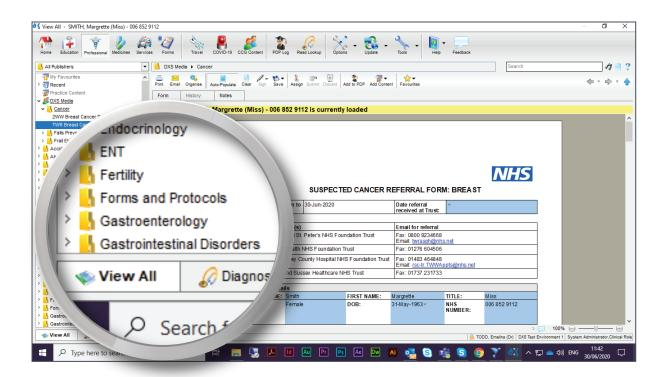
- 3. Click on the banner to access the information.
- 4. The content within DXS Point-of-Care is filtered according to the diagnosis entered.



5. This is referred to as 'Diagnosis View'.



6. To view all of the content available in DXS Point-of-Care, click on the 'View All' button located at the bottom left corner of the screen.



Support

- 0800 028 0004 (option 1)
- support-uk@dxs-systems.com
- dxs-systems.co.uk

Training

- 0800 028 0004 (option 2)
- training@dxs-systems.co.uk
- training.dxs-systems.com