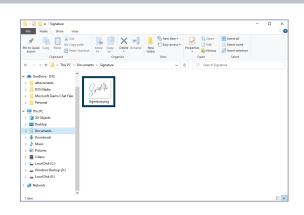

Quick Start Guide Signature Setup





Upload an image of your signature onto your PC and save it in a chosen location.



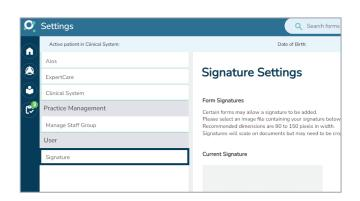


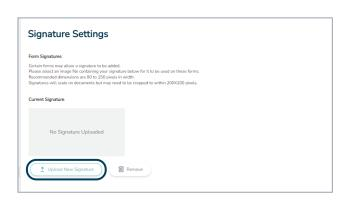
Navigate to the 'Settings' section by clicking on the 'Settings' button.





Under 'User' settings, select 'Signature'.





Upload the signature image from the saved location on your PC.





When uploaded, the signature will be displayed under 'Current Signature'.

